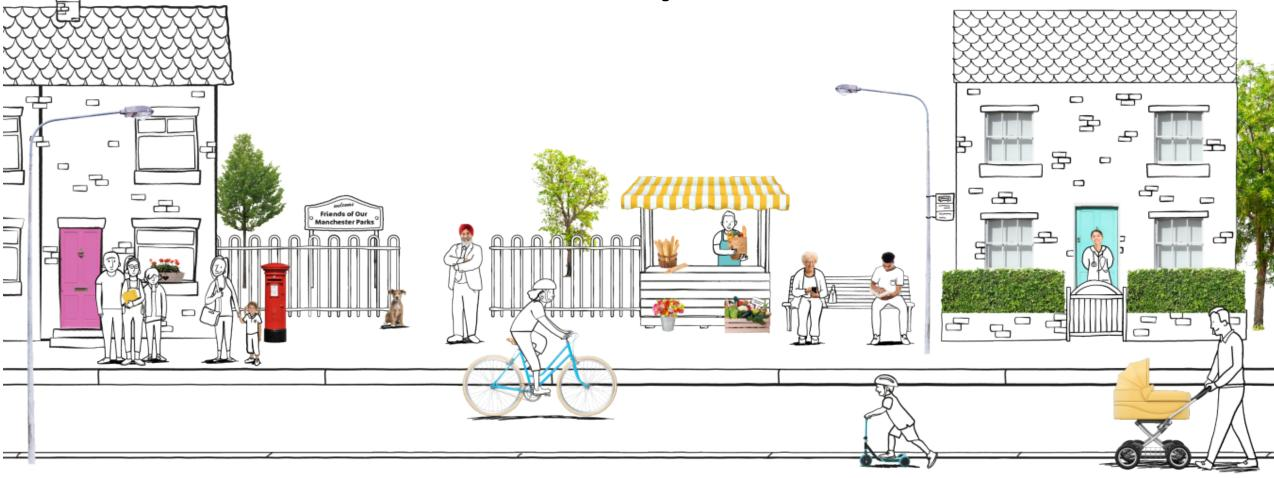




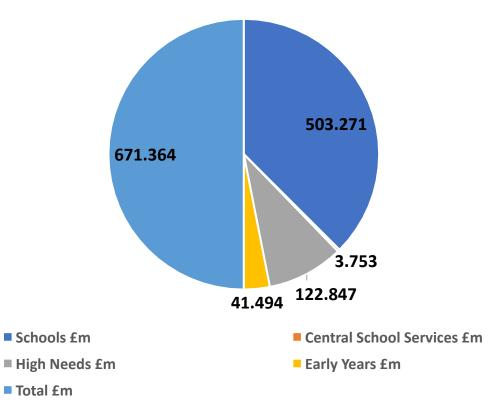
# School Forum: 16 January 2023 Agenda Item 5: Dedicated School Grant 2023/24





## Dedicated School Grant (DSG) 2023/24 <sup>4</sup> £671.364m

| Dedicated School Grant (DSG)                                 | Schools/<br>Providers | Pupil Numbers |
|--|-----------------------|---------------|
| Nursery Schools  | 2                     | 88            |
| Private, Voluntary and<br>Independent Sector                 | 460                   | 15,013        |
| Primary Schools & Academies                                  | 135                   | 53,877        |
| Secondary Schools & Academies<br>(incl. All- through school) | 31                    | 35,293        |
| Special School Schools &<br>Academies                        | 17                    | 2,618         |
| Education, Health and Care<br>Plans (mainstream school)      | 165                   | 2,605         |
| Post 16 EHCP   | 36                    | 602           |
| Out of City Places   | 54                    | 643           |
|  | Full Time Equivalents |               |
| Council Staff  | 126.5                 |               |



Our Manchester

## DSG 2023/24 compared to 2022/23



## DSG increase by £37.930m since last year

|   | SB<br>£m | CSSB<br>£m | HNB<br>£m | EYB<br>£m | Total<br>£m |
|---|----------|------------|-----------|-----------|-------------|
| 2023/24   | 503.271  | 3.753      | 122.847   | 41.494    | 671.364     |
| 2022/23   | 475.054  | 3.868      | 114.540   | 39.972    | 633.434     |
| Difference                                      | 28.217   | -0.115     | 8.306     | 1.521     | 37.930      |
| The difference is a result of the change in £m: |          |            |           |           |             |
| Formula   | 21.344   | -0.160     | 7.338     | 1.521     | 30.044      |
| Pupil<br>Numbers                                | 7.398    | 0.044      | 0.968     | 0.000     | 8.411       |
| Growth<br>Fund                                  | -0.525   |            |           |           | -0.525      |
| Difference                                      | 28.217   | -0.115     | 8.306     | 1.521     | 37.930      |

### Schools Block (SB) increase £28.217m

- £21.344 formula change includes £14.024m supplementary grant, +3.25% average uplift pupil led.
- £7.398m increase in pupil numbers (+46 Primary, +1,006 Secondary)
- -£0.525m reduction in growth fund

### Central Services Schools Block (CSSB) -£115k

- -£160k formula change (2.5% reduction per pupil)
- £44k increase in pupil numbers

### High Needs Block (HNB) £8.306m

- £7.338 formula change.
- £0.968m change in places

## Early Years Block (EYB) £1.521m

- £1.521 formula change
- Two-year-old rate is increasing by **6p** (1.06%).
- Three and four-year-old rate is increasing by 22p, rolling in of the teachers' pay & pension grant. Excluding this, the rate increase equates 0.93%.



## Schools Block 2023/24

- LFF factor values at least 10% closer to the NFF values
- All Manchester primary and secondary schools should receive a per pupil increase between: +0.5% minimum and up to +3.2% on pupil-led funding.
- No proposal for 0.5% transfer from the school block to high needs 2023/24.

| Schools Under MFG & Capping |         |         |
|-----------------------------|---------|---------|
|                             | 2022/23 | 2023/24 |
| LFF (No MFG or cap)         | 33      | 86      |
| MFG                         | 72      | 54      |
| Gains cap                   | 61      | 27      |
| Total                       | 166     | 167     |

- Growth Fund 530 places in new and growing schools and a further in year expansions at least 60 primary and 80 secondary places.
- Reception Uplift Recognition of deferred entry to reception, 131 pupil across 59 schools. Not part of the NFF

#### Our Manchester

## High Needs Block 2023/24



Increase of £13.315m = £8.306m HNB + £5.009m additional funding

|                                   | 2023/24 | Additional |
|-----------------------------------|---------|------------|
|                                   | £m      | Places     |
| Special Schools, Resource Units   | £5.090  | 136        |
| Mainstream EHCP including Post 16 | £3.764  | 996        |
| Out of City Places                | £1.838  | 83         |
| In-Year Expansions and recovery   | £2.623  |            |
| Additional HNB Allocation         | £13.315 |            |

### **Special Schools**

- Maintained the increase in top-up banded from 2022/23 (affordability reviewed)
- Top-up banding increasing 6.5%, by rolling in the teacher pay & pension grant
- 3.4% of the additional grant will be paid via separate funding stream

### Recovery

*Risk:* Outcome of recovery plan will determine future proposal (from 2024/25) for 0.5% transfer from schools block to high needs







## Early Years Block 2023/24

### Two-year-old offer

Funding rate is increasing by **6p per hour**, which will be passed on in full to providers: Base rate £5.62 per hour to providers.

### • Three and four-year old


Funding rate is increasing by **22p per hour**, the proposal is to passport the full 22p to providers:

Base rate £4.70 per hour (+5p per hour)

Deprivation supplement: average deprivation supplement of £0.27 per hour

Quality supplement 17p per hour, new supplement proposed for 2023/24 to account for the rolling in of the teacher pay & pension grant.

Consultation with providers is planned for the spring term.



## Mainstream School Additional Grant (MSAG) 2023/24



The base funding rates:

- Basic per-pupil rate primary: £119
- Basic per-pupil rate key stage 3: £168
- Basic per-pupil rate key stage 4: £190
- Lump sum of £4,510
- FSM6 per-pupil rate of £104 per eligible primary pupil
- FSM6 per-pupil rate of £152 per eligible secondary pupil

| Primary Sector - illustration           | Secondary Sector- illustration          |
|---|---|
|   |   |
| One Form entry with 40% FSM = c.£38k    |   |
|   |   |
| Two Form entry with 40% FSM = c.£70k    | Three form entry with 40% FSM = c.£110k |
|   |   |
| Three form entry with 40% FSM = c.£105k | Four form entry with 40% FSM = c.£140k  |



## Recommendations

- All Manchester primary and secondary schools receive a per pupil increase between 0.5% minimum and up to 3.2% on pupil-led funding.
- Manchester does not intend to propose a 0.5% transfer from the school block to high needs 2023/24.
- Special schools banded funding to increase by 6.5% to incorporate Teachers' Pay and pension Grant
- Early year rates two-year-old base rate increase by 6p. Three and four-year old 22p increase, to be passed onto providers by increase base rate by 5p per hour and adding a new quality supplement (17p per hour) to reflect the rolling in TPG and TPEGC into the funding formula.
- Central services school block (CSSB) funding has reduced on a per pupil basis by 2.5% despite there being additional burden due to the new admission code, with no reduction in other functions councils are required to provide.
- Additional Schools Funding 2023/24 will be allocated as a separate grant for mainstream schools. Special schools will receive a 3.4% funding increase on top of the average place and top-up rates, following DfE formula.